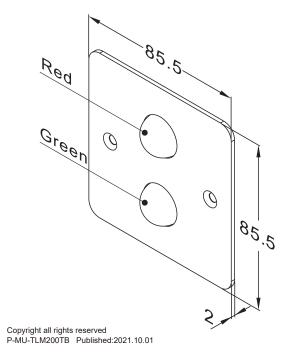
TLM-200TB Door Status Indicator

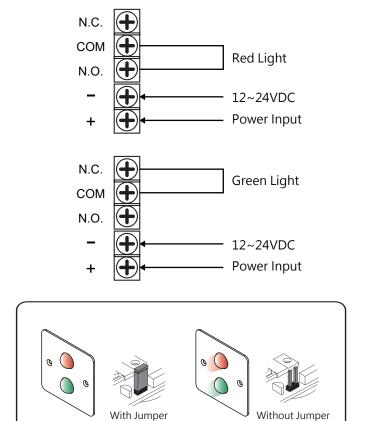
Specifications

- Operating Voltage: 12~24VDC
- Current Draw: 40mA/12VDC 70mA/24VDC

Dimensions



LED Illumination Wiring

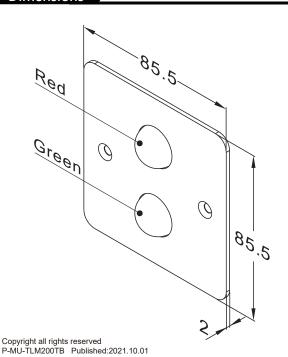


TLM-200TB Door Status Indicator

Specifications


- Operating Voltage: 12~24VDC
- Current Draw: 40mA/12VDC 70mA/24VDC

Dimensions



LED Illumination Wiring

(Solid LED)



(Flasing LED)

